


AND ROLLED BOTTOS

Very High Momentum Particle Identification Detector at CERN LHC ALICE

G.Hamar on behalf of the **VHMPID Collaboration** MTA KFKI RMKI Research Institute for Particle and Nuclear Physics

135

" | 위




RMKI ELTE Collaboration

on Gaseous Detector Research and Developmen

ALICE at LHC

ALICE ^[1] is the dedicated experiment at CERN LHC to investigate heavy ion collisions and search for the new state of matter, the quark-gluon plasma (QGP). The strongly coupled deconfined matter formed in the early stage of heavy ion collisions will expand and rehadronize into hadrons. The proper identification of these hadrons, especially at high transverse momenta, could shed light on the properties of the hot dense phase and the features of the QGP state.



Detailed view on the ALICE experiment

VHMPID is a gaseous ring imaging Cherenkov detector.

The radiator gas have been choosen to make the

detector able to separate pions/kaons/protons in the

5-25 GeV/c momentum range track by track. Spherical

mirrors are focusing the Cherenkov light onto the

photo sensitive detector forming a ring. The radius of

this ring is correlated with the Cherenkov angle and

VHMPID will be an excellent tool to analyse jet

structure, near side baryon-meson and baryon-

antibaryon correlations. One can study multi-hadron

fragmentation functions and medium modified

fragmentation as well. HMPID and PHOS located in

ALICE opposite side as the VHMPID opening the


opprtunity to measure away-side hadron-hadron and

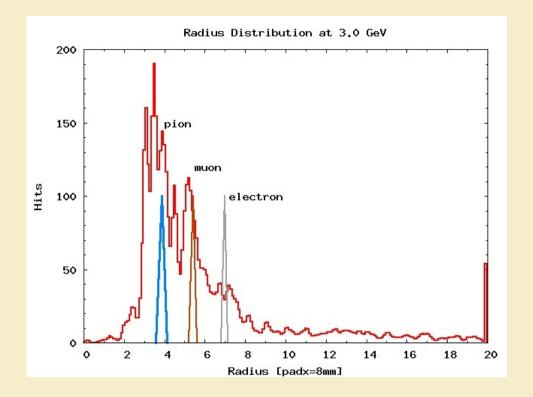
the particle's velocity as well.

photon-hadron correlations.

VHMPID beam test at PS

At PS T10 energies (1-6 GeV/c) one can study how pions start to radiate the Cherenkov photons. Ring radius dependencies, photon detection and radiator length studeis have been made. Using a secondary beam, which contains electrons and muons as well, the identification capabilities could be studied. A still noisy but impressive plot can be seen on the right side.

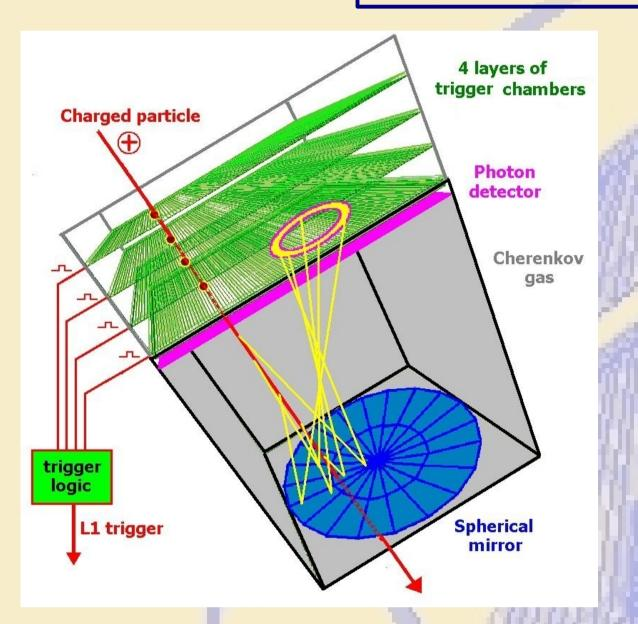




The three different rings at 3.0 GeV from pions, muons and electrons.

ALICE has an excellent particle identification capability up to 5 GeV/c via its various detector system. The Very High Momentum Particle Identification Detector ^[2] (VHMPID) will extend this range up to 25 GeV/c.

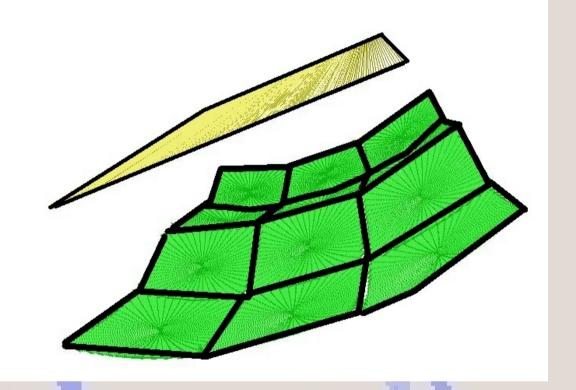
VHMPID



A simple scatch of one segment of the VHMPID detector.

Research and development

Focusing geometry will put the center of the rings independently of the incoming particle allowing us to



Combined VHMPID+HPTD beam test at PS. 3+4 layers of CCCs are before+behind the Cherenkov detector.

We could test how the Cherenkov and the trigger parts can work together. This close to final setup can be easily compated to the AliROOT simulations. Material budget effects, MIP measurements and especially before+behind pattern appearance were studied.

	High p _T 1	triggering
	L1 L1 L1 L1 L1 L1 L1 L1 L1	High p. therefor the reco
RICI		Trigger functions 1. Track RJ
	L1 c.L0 L1 MIP	2. L1 tri co
	L1 L1 c.L0	3. LO tri HPTD co detector

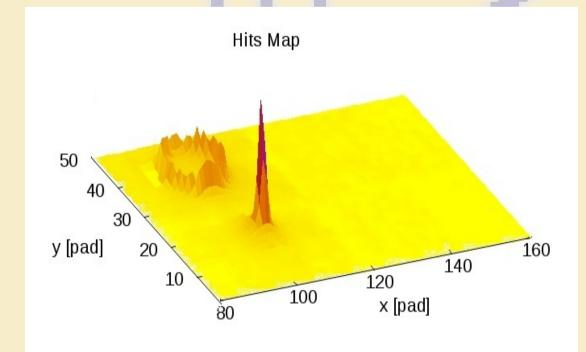
Five + five layers of the HPTD will be surrounding

High p_{T} particles are extremely rare therefore a good trigger could highly increase the recorded interesting data. The High P_{T} Trigger Detector ^[5] (HPTD) will serve three functions:

- 1. Tracking before and behind the RICH module.
- 2. L1 triggering at high p_r in PbPb and pp collisions.

3. LO triggering at pp collisions. HPTD consist of 5+5 layers of gaseous detectors around the Cherenkov part. Each layer should have good spatail resolution and low material budget.

reduce the photo detector's area. Mirrors are tilted to focus at the same spot or near each other, reducing further the cost and area of the photon detection part. However this feature makes mirror alignment a more important task. Online mirror aligment information will be served by an alignment measuring laser system inside the detector.



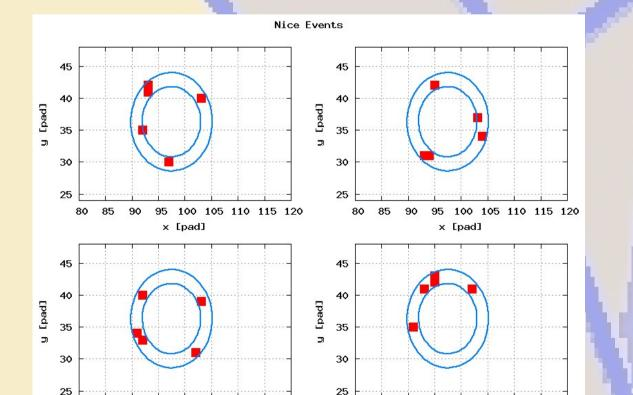
The MIP and the Cherenkov ring from the 100 GeV/c pions at CERN SPS in 2010.

We had tests at both CERN PS and SPS with various energy beams and could done many important studies. After gas purufication workable O_2 and H_2O levels could be reached. Mirror focusing, and tiltedness were excellent, as the plots show it. Ring studies and identification capabilities could be tested.

Radiator lenghts studies were made experimentally with an aluminium plate to absorb the Cherenkov light made at the entrance of the particle. Photon detection was made by CsI coated MWPC with strip cathodes on the separation window. Tilted mirror structure to imporve the ring-geometry.

The very low number of Cherenkov photons forces us to use state of the art technoloy for photon detection. Besides the classic CsI coated MWPC (like in HMPID ^[3]), TGEM based ^[4] and TGEM+CCC based detectors are studied and tested. The purity of the Cherenkov gas is a crusial question, both H_2O and O_2 levels should be kept under ~5-10ppm to avoid photon absorption inside the radiator gas volume.

VHMPID beam test at SPS




the Cherenkov detector to give L1, LO triggers and MIP information

Inside the ALICE magnet charged particles' tracks are bent according to their transverse momenta. Precise measurement of the tracklets allows us to define a set of certain tracklet patters that are generated by the high p_T particles. Due to the high multiplicities in heavy ion collision and the low yield of interesting particles background suppression is extremely important, one has to filter out decays, seconday particles and specially combinatoric fake patterns. Detector readout, patter recognition, and L1 decition is made by FPGAs within 5 us required by the ALICE L1 trigger system.

•				•	•										Х	Х											
																				•							
																				•							
																				•							
																				•							
																				•							
•	•	•	•	•	•	•	•	•	•	•	•	•	•	•	•	•	•	•	•	X	•	•	•	•	•	•	•

A typical patterns form last years beam setup with seven chambers can be seen. The digital bits are visualised with "X" and "." for a better visual contrast.

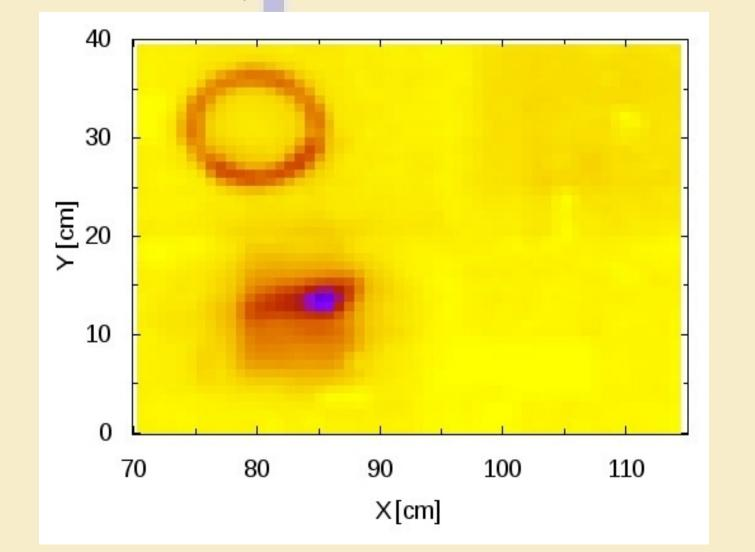
For LO at pp collions we use some of the same detectors as for L1. Here large superpads are made to decrease the number of channels, their digital one bit signals go to a purely hardware logic gate system to achive the 800 ns response for decision.



HPTD beam tests

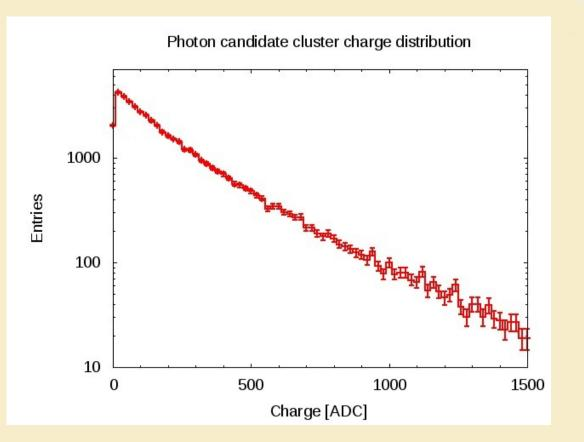
HPTD does not need to measure the energy loss of the charged particles it only have to detect its tracklet. This simplifies the used electronics into a preamplifier and a discriminator which output is only one bit per channel making it really cost effective. Therefore the detector layers should have narrow pad response function to achive low enough occupancy with the same number of channels. The Hungarian REGARD Group developed a newish multi wire chamber, the "Close Cathode Chamber" ^[6] with narrow pad respons, low material budget and large mechanichal tolerance. Several chambers are working for years now, and have prooven their reliability in labor, cosmic and beam tests as well.

Tests have also been carried out with ThickGEM based photon detectors with Cherenkov light obtained from solid and liquid radiators as well.



Focusing geometry places the ring and its center at the same splot independently from the particle's position.

Some events can be seen here: the squares are the detected photon hits, the blue ring correspondes to the theoretical circle of the 100 GeV/c pions, where the mirror should focus it.



Charge disrtibution of the one photon candidate clusters shows the desired exponential shape. Seven 20x20 cm2 and one 50x50 cm2 CCC chambers at HPTD's beam test at CERN PS in 2010.

Summary

VHMPID is a gaseous Cherenkov detector for hadron identification in the 5-25 GeV/c momentum range. This extension is necessary for detailed jet and medium studies in ALICE. HPTD will serve as LO and L1 trigger for high momentum particles for VHMPID. Both detectors are in R&D phase with several successful beam tests done.

References

[1] JINST 3 (2008), S08002
[2] NIM A 617 (2010), p 424-429
[3] NIM A 553 (2005) p 345-350
[4] JINST 5 (2010) P11004
[5] Nucl.Phys. B (P.S.) 197 (2009) p 296-301
[6] NIM A D11 (2011) 00130 (accepted)

The works has been partly supported by the Hungarian OTKA NK 77816 and the NKTH-OTKA CK 77719 and 77815 grants.